



## **Quick Installation Guide**

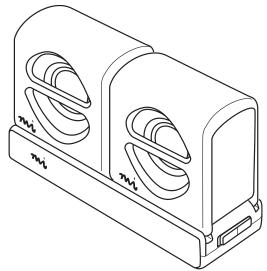
## Portable Speakers (MM550MF)

We supply (package contents):

- 2 satellite speakers
- Power base
- Connector clip
- Travel case
- USB power cable
- 2 speaker cables
- · Quick installation guide
- Warranty

You supply (requirements):

- A computer with an available USB port and a 3.5 mm jack
- Windows® 2000, XP, or Vista™
- Mac® OS X v10.1 or higher
- 4 AAA batteries





The Windows® name and logo are registered trademarks of Microsoft Corporation.

All brand and product names are trademarks or registered trademarks of their respective companies.





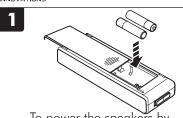




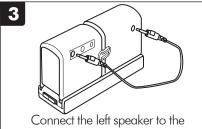


## **Quick Installation Guide**

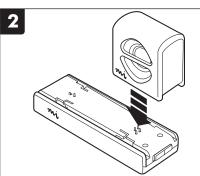




To power the speakers by battery, install 4 AAA batteries. Slide the switch ON.



Connect the left speaker to the right speaker with a speaker cable.



Position the right speaker on the four pins on the base. Then position the left speaker on the two pins.

**Optional:** Insert the connector clip in the back of the speakers.

4

Connect the right speaker to the computer's speaker/headphone jack with a speaker cable.



To power the speakers from the USB port, connect the power cable to

a USB port and to the DC port on the right speaker.

You can switch the power base OFF and separate the speakers.

For assistance, visit www.microinv.com or call toll free: 1-877-550-5534
Technical support hours: Monday - Friday 8:30am to 7:00pm EST.

Portable Speakers (MM550MF)

Page 2

